

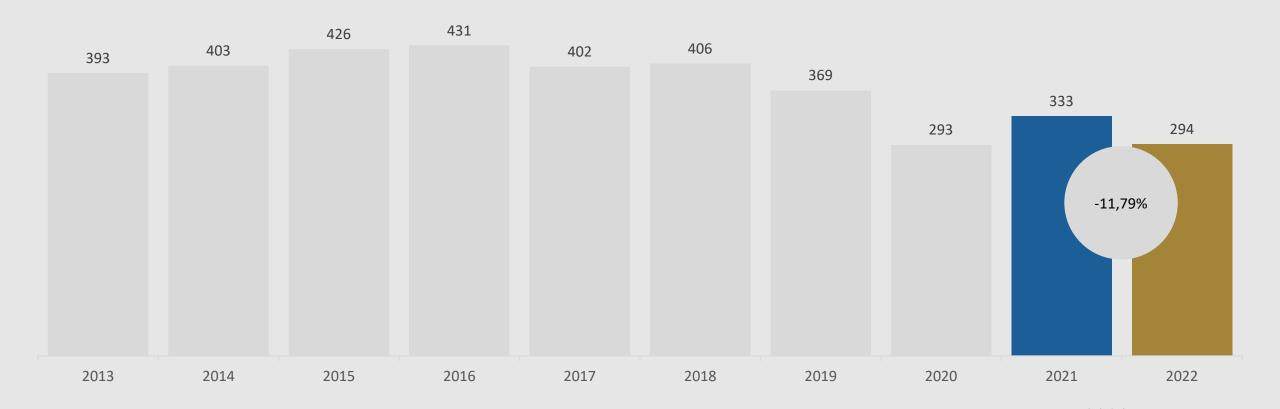
GERMAN ASSOCIATION OF JEWELLERY, WATCHES, CLOCKS & SUPPLYING INDUSTRIES

Annual Report Watches 2023





Turnover watches, clocks and parts¹ in million Euro



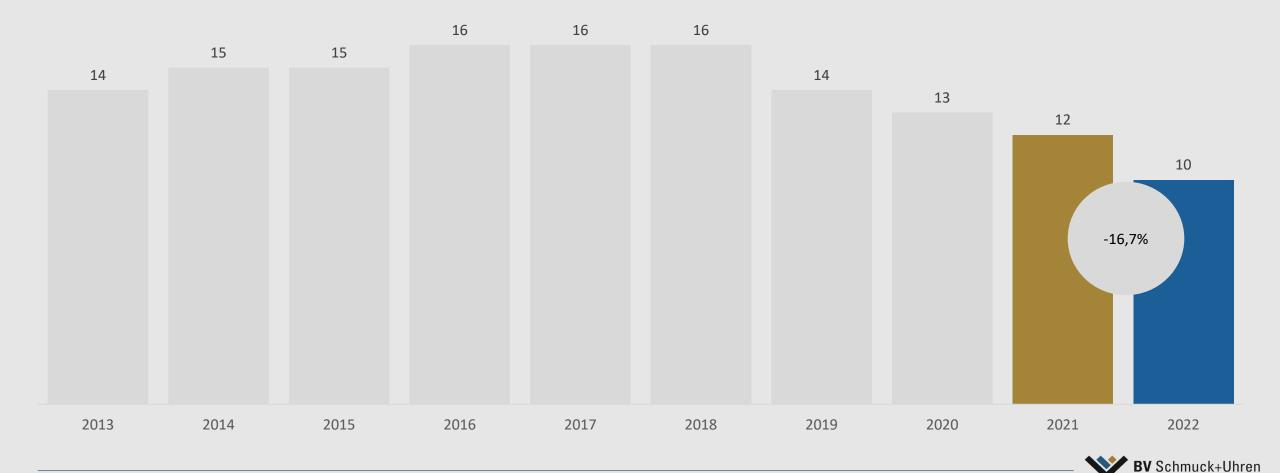
BV Schmuck+Uhren

^{1 |} Source: Statistisches Bundesamt: monthly report of manufacturing industries (as of February 2023)

^{2 |} Source: Statistisches Bundesamt; external trade statistics, Reporting level 500.000 Euro (first revision, as of February 2023)

^{3 |} Source: Statistisches Bundesamt: includes watch movements (compl./unassemblesd/incompl. Assembled), clock movements (compl.a. assembled) as well as rough watch or clock movements

Numbers of companies¹ Companies with 50 or more employees

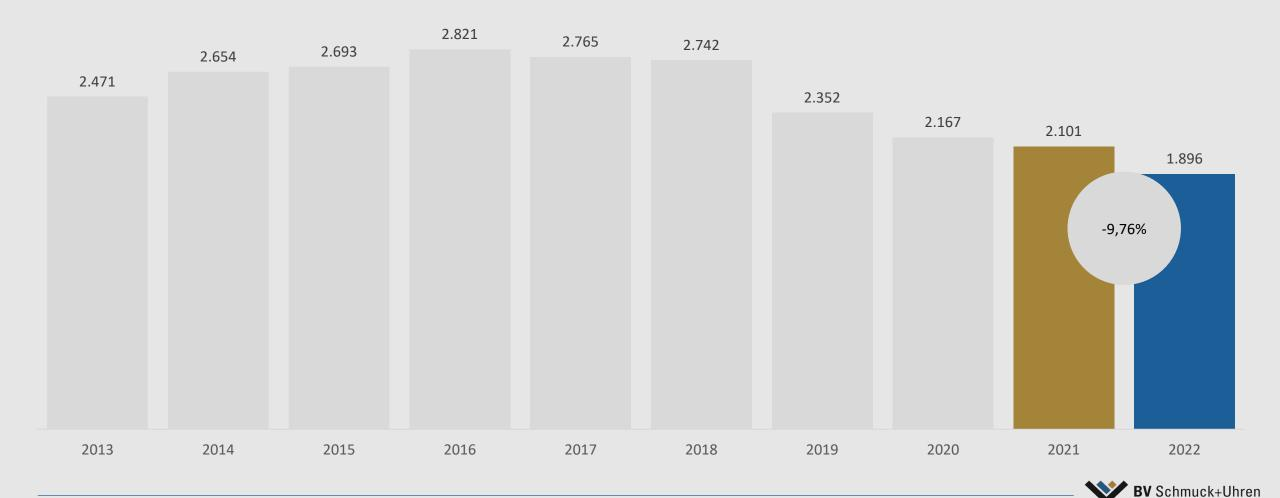


^{1 |} Source: Statistisches Bundesamt: monthly report of manufacturing industries (as of February 2023)

^{2 |} Source: Statistisches Bundesamt; external trade statistics, Reporting level 500.000 Euro (first revision, as of February 2023)

^{3 |} Source: Statistisches Bundesamt: includes watch movements (compl./unassemblesd/incompl. Assembled), clock movements (compl.a. assembled) as well as rough watch or clock movements

Number of employees¹ Companies with 50 or more employees



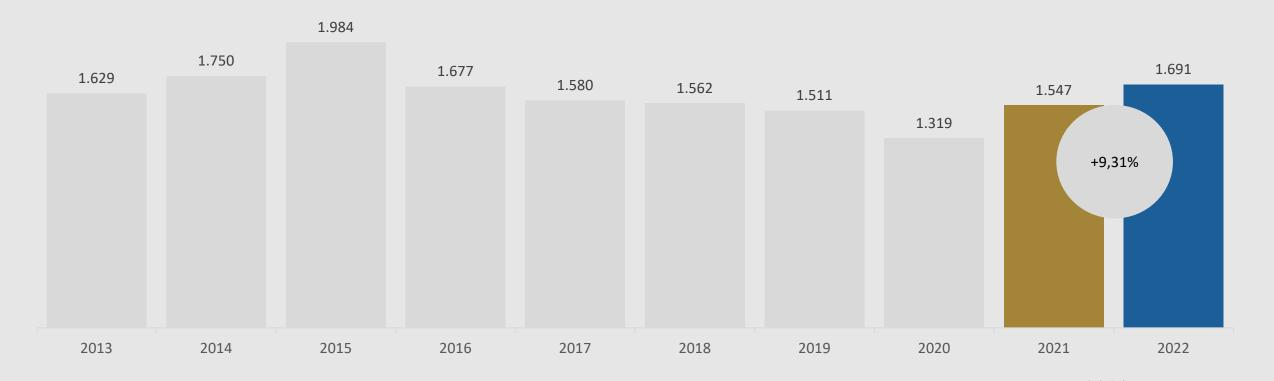
^{1 |} Source: Statistisches Bundesamt: monthly report of manufacturing industries (as of February 2023)

^{2 |} Source: Statistisches Bundesamt; external trade statistics, Reporting level 500.000 Euro (first revision, as of February 2023)

^{3 |} Source: Statistisches Bundesamt: includes watch movements (compl./unassemblesd/incompl. Assembled), clock movements (compl.a. assembled/compl. a. unassembled) as well as rough watch or clock movements



Exports of watches, clocks and parts² in million Euro



BV Schmuck+Uhren

^{1 |} Source: Statistisches Bundesamt: monthly report of manufacturing industries (as of February 2023)

^{2 |} Source: Statistisches Bundesamt; external trade statistics, Reporting level 500.000 Euro (first revision, as of February 2023)

^{3 |} Source: Statistisches Bundesamt: includes watch movements (compl./unassemblesd/incompl. Assembled), clock movements (compl.a. assembled) as well as rough watch or clock movements

Exports of watches, clocks and parts by region² as a percentage of the total export value

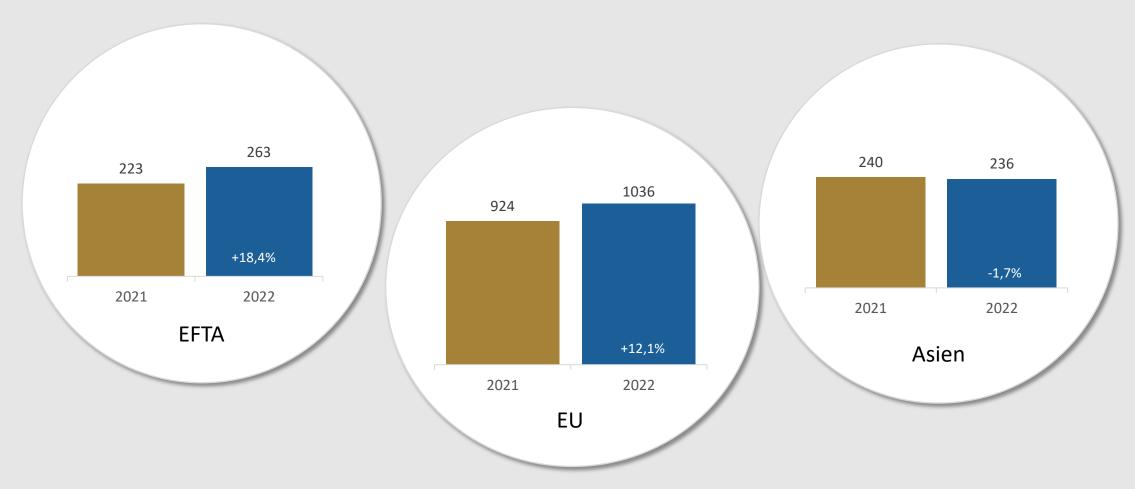


^{1 |} Source: Statistisches Bundesamt: monthly report of manufacturing industries (as of February 2023)

^{2 |} Source: Statistisches Bundesamt; external trade statistics, Reporting level 500.000 Euro (first revision, as of February 2023)

^{3 |} Source: Statistisches Bundesamt: includes watch movements (compl./unassemblesd/incompl. Assembled), clock movements (compl.a. assembled/compl. a. unassembled) as well as rough watch or clock movements

Exports of watches, clocks and parts by region² in million Euro

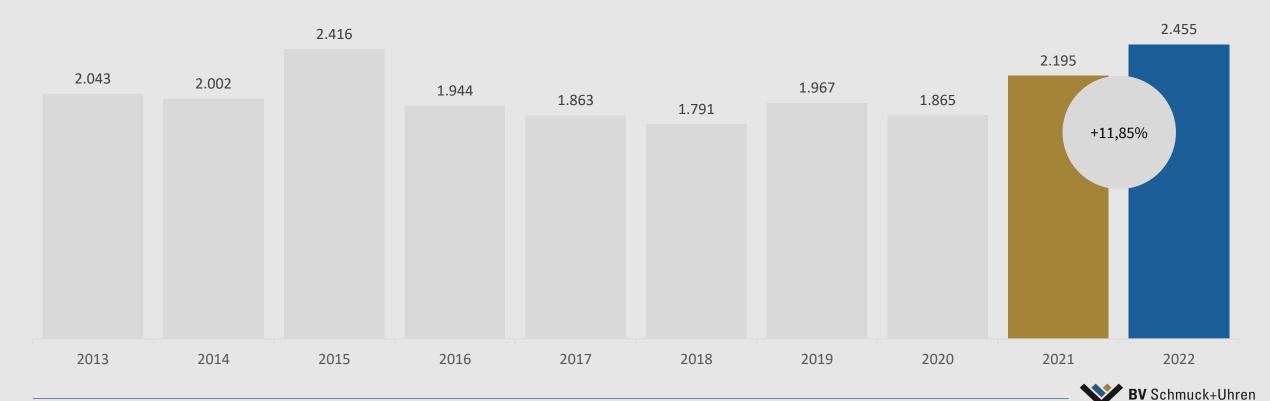


^{1 |} Source: Statistisches Bundesamt: monthly report of manufacturing industries (as of February 2023)

^{2 |} Source: Statistisches Bundesamt; external trade statistics, Reporting level 500.000 Euro (first revision, as of February 2023)

^{3 |} Source: Statistisches Bundesamt: includes watch movements (compl./unassemblesd/incompl. Assembled), clock movements (compl.a. assembled/compl. a. unassembled) as well as rough watch or clock movements

Imports of watches, clocks and parts² in million Euro

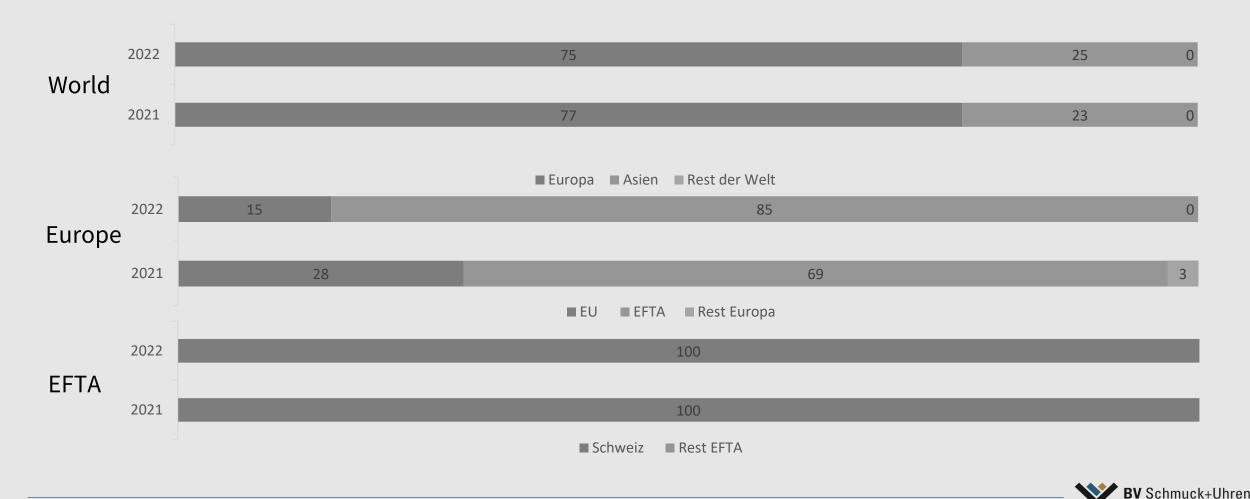


^{1 |} Source: Statistisches Bundesamt: monthly report of manufacturing industries (as of February 2023)

^{2 |} Source: Statistisches Bundesamt; external trade statistics, Reporting level 500.000 Euro (first revision, as of February 2023)

^{3 |} Source: Statistisches Bundesamt: includes watch movements (compl./unassemblesd/incompl. Assembled), clock movements (compl.a. assembled/compl. a. unassembled) as well as rough watch or clock movements

Imports of watches, clocks and parts by region² as a percentage of the total impart value

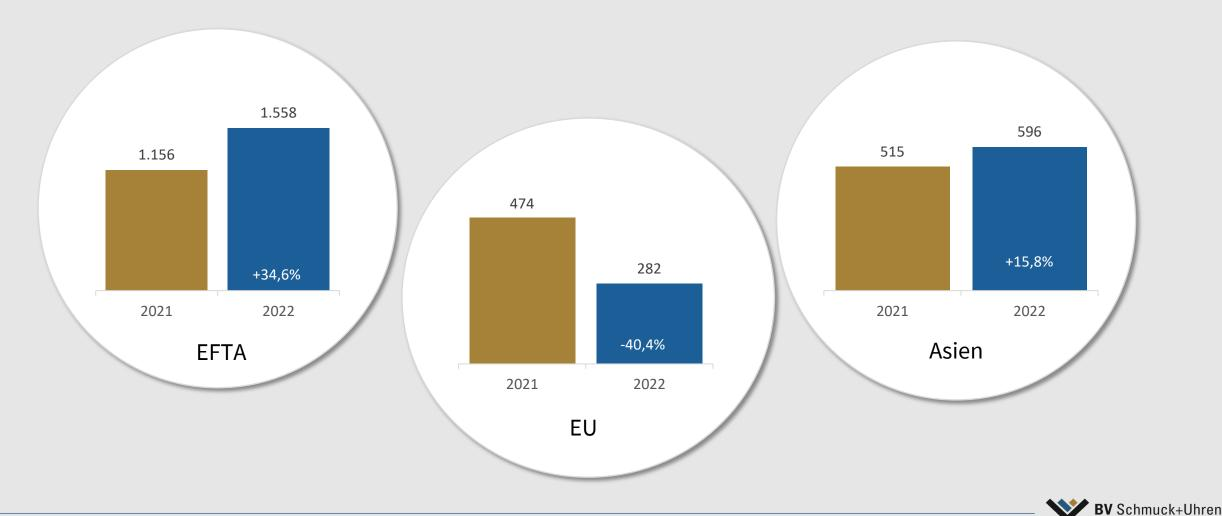


^{1 |} Source: Statistisches Bundesamt: monthly report of manufacturing industries (as of February 2023)

^{2 |} Source: Statistisches Bundesamt; external trade statistics, Reporting level 500.000 Euro (first revision, as of February 2023)

^{3 |} Source: Statistisches Bundesamt: includes watch movements (compl./unassemblesd/incompl. Assembled), clock movements (compl.a. assembled/compl. a. unassembled) as well as rough watch or clock movements

Imports of watches, clocks and parts by region² in million Euro

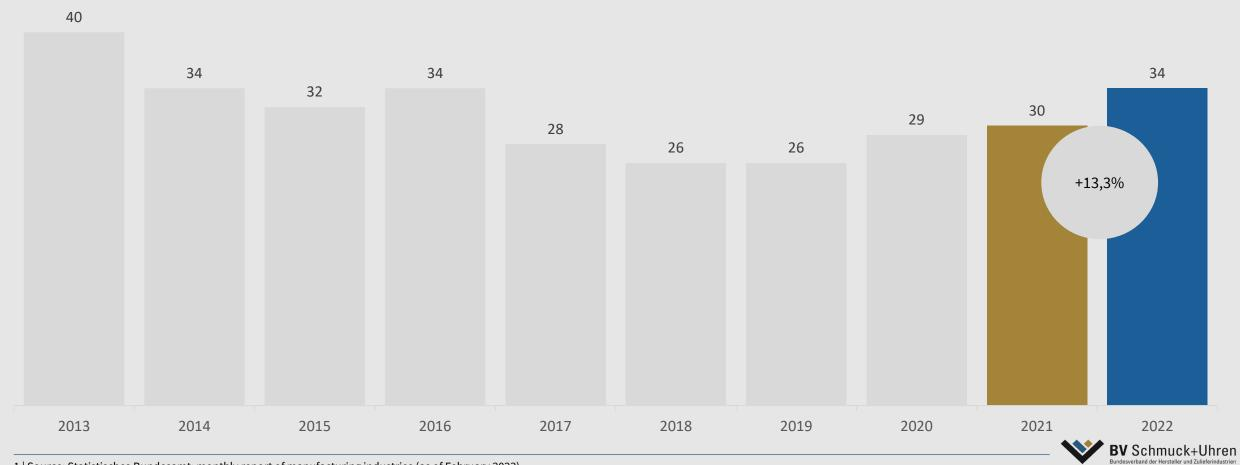


^{1 |} Source: Statistisches Bundesamt: monthly report of manufacturing industries (as of February 2023)

^{2 |} Source: Statistisches Bundesamt; external trade statistics, Reporting level 500.000 Euro (first revision, as of February 2023)

^{3 |} Source: Statistisches Bundesamt: includes watch movements (compl./unassemblesd/incompl. Assembled), clock movements (compl.a. assembled/compl. a. unassembled) as well as rough watch or clock movements

Imports of movements^{2, 3} in million Euro



^{1 |} Source: Statistisches Bundesamt: monthly report of manufacturing industries (as of February 2023)

^{2 |} Source: Statistisches Bundesamt; external trade statistics, Reporting level 500.000 Euro (first revision, as of February 2023)

^{3 |} Source: Statistisches Bundesamt: includes watch movements (compl./unassemblesd/incompl. Assembled), clock movements (compl.a. assembled/compl. a. unassembled) as well as rough watch or clock movements

Imports of movements by region^{2, 3} as a percentage of the total import value

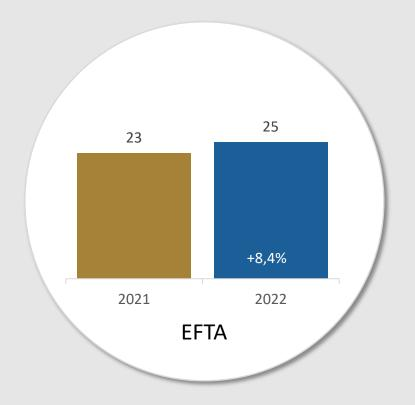


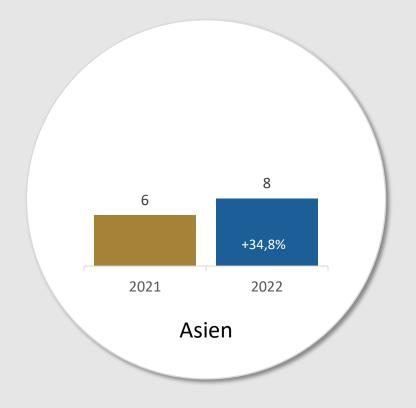
^{1 |} Source: Statistisches Bundesamt: monthly report of manufacturing industries (as of February 2023)

^{2 |} Source: Statistisches Bundesamt; external trade statistics, Reporting level 500.000 Euro (first revision, as of February 2023)

^{3 |} Source: Statistisches Bundesamt: includes watch movements (compl./unassemblesd/incompl. Assembled), clock movements (compl.a. assembled/compl. a. unassembled) as well as rough watch or clock movements

Imports of movements by region^{2, 3} in million Euro







^{1 |} Source: Statistisches Bundesamt: monthly report of manufacturing industries (as of February 2023)

^{2 |} Source: Statistisches Bundesamt; external trade statistics, Reporting level 500.000 Euro (first revision, as of February 2023)

^{3 |} Source: Statistisches Bundesamt: includes watch movements (compl./unassemblesd/incompl. Assembled), clock movements (compl.a.assembled) as well as rough watch or clock movements



Stronger Together

Bundesverband Schmuck, Uhren, Silberwaren und verwandte Industrien e.V. (BVSU) Westliche Karl-Friedrich-Straße 56 75172 Pforzheim | Germany

E-Mail: info@bv-schmuck-uhren.de

Phone: +49 (0) 7231 14 555 10 Fax: +49 (0) 7231 14 555 21

@ BVSU

Website: www.bv-schmuck-uhren.de

Facebook: @bv.schmuck.uhren

Twitter: @bvsupf

LinkedIn: /company/bundesverband-schmuck-uhren-

silberwaren-und-verwandte-industrien-e.v.

The German Association of Jewellery, Watches, Clocks & Supplying Industries (BVSU) was founded in Pforzheim in 1947. As a lobby group for over 170 predominantly medium-sized member companies, BVSU represents the interests of its members at a national, European and international level. BVSU is a member of the Federation of German Industries (BDI). It is responsible for coordinating the federal associations of the German jewellery and silverware industry. In this capacity it is also integrated in global efforts of the World Jewellery Confederation, CIBJO. BVSU represents the interests of the German watch and clock industry as a member of the European watchmaking associations EUROTempus and CPHE. BVSU is a member of the Responsible Jewellery Council (RJC).